# **BOOSTER PUMP BP5045LD**



: Caterpillar 3406C-TA

: 1800 rpm

: 290 kW



#### **BOOSTER PUMP BP5045LD**

The BP5045LD significantly improves productivity over longer pumping distances. The pump is built in a container.

#### **GENERAL**

Туре Build Brand

## DIMENSIONS

Weight	: 16000 kg
Length	: 6060 mm
Width	: 2900 mm
Height	: 3100 mm
Suction diameter	: 500 mm
Discharge diameter	: 450 mm

#### PUMP

Mixture output Max. pump pressure Spherical passage Pump shell Pump power

: 3500 m3/h : 3,1 bar : 275 mm : Ni-Hard 4 : 260 kW

: BP5045LD

: 2005

: DDE

## **DIESEL ENGINE**

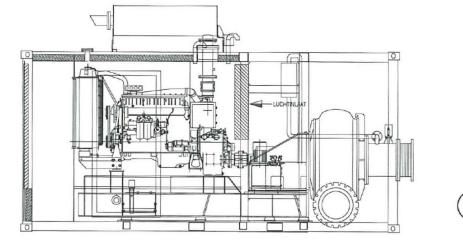
Manufacturer Motor speed (max) Motor power

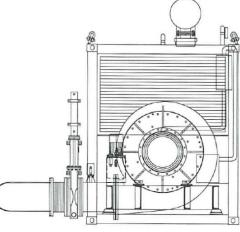
### HYDRAULIC GENERATOR

: Hydropack Manufacturer : ASK35/2SPA11/3,5-4 Type Power : 5,5 kW Voltage : 400/690 V Frequenty : 50 Hz Speed : 1500 rpm

### VACUUM PUMP

Manufacturer : Distrimex : MP50-1 Type : 45 Nm3/h Capacity Depression : 7,5 m Power : 2,2 kW Speed : 1450 rpm



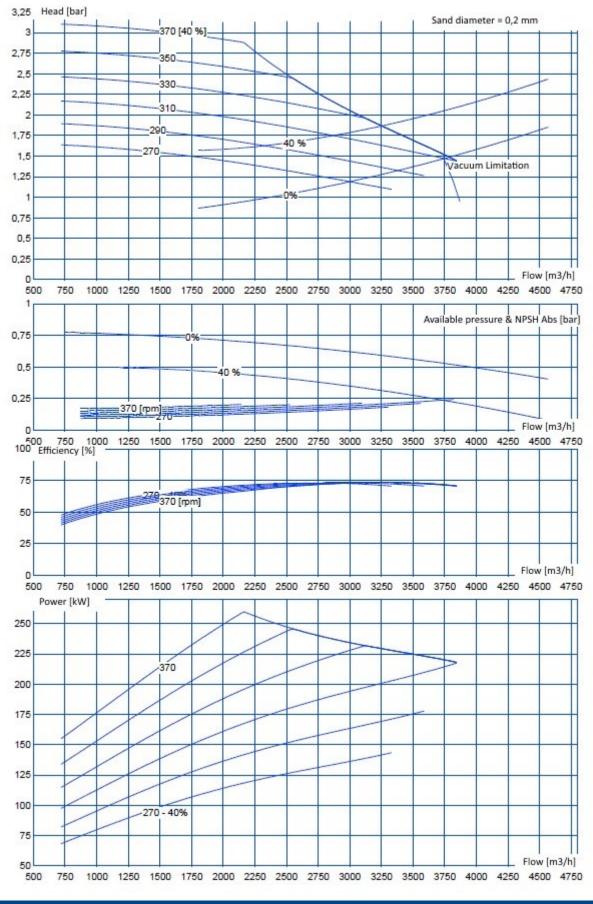


### WWW.DREDGEPUMPSOLUTIONS.COM

All of the information given in this spec sheet is believed to be accurate; however, DPS assumes no responsibility for any errors. DPS specifically disclaims any and all liability for any claims or damages that may result from providing the information contained on this sheet. All specifications are subject to change without notice. v1.0

# **BOOSTER PUMP BP5045LD**





#### WWW.DREDGEPUMPSOLUTIONS.COM

All of the information given in this spec sheet is believed to be accurate; however, DPS assumes no responsibility for any errors. DPS specifically disclaims any and all liability for any claims or damages that may result from providing the information contained on this sheet. All specifications are subject to change without notice.